

# KR 8 R2010-2



### **Technical data**

Maximum reach	2013 mm
Rated payload	8 kg
Maximum payload	9.8 kg
Maximum supplementary load, rotat- ing column / link arm / arm	-
Pose repeatability (ISO 9283)	± 0.04 mm
Number of axes	6
Mounting position	Floor;
	Ceiling;
	Wall;
	Desired angle
Footprint	430.5 mm x 370 mm
Weight	approx. 260 kg

### Axis data

Motion range	
A1	±185 °
A2	-185 ° / 65 °
A3	-138 ° / 175 °
A4	±350 °
A5	±130 °
A6	±350 °
Speed with rated payload	
A1	200 °/s
A2	175 °/s
A3	190 °/s
A4	430 °/s
A5	430 °/s
A6	630 °/s

### **Operating conditions**

Ambient temperature during opera-	5 °C to 55 °C (278 K to 328 K)
tion	

### **Protection rating**

Protection rating (IEC 60529)	IP65
Protection rating, robot wrist (IEC 60529)	IP65

## Controller

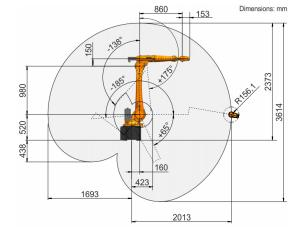
Controller	KR C5;
	KR C4

### Certificates

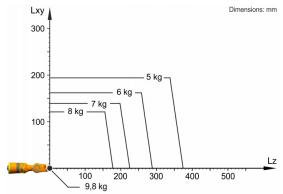
ESD requirements

IEC61340-5-1; ANSI/ESD S20.20

### Workspace graphic

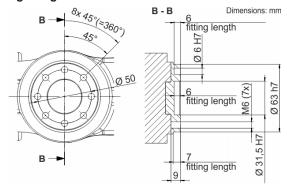


### Payload diagram



The KR 8 R2010-2 is designed for a rated payload of 8 kg in order to optimize the dynamic performance of the robot. The maximum payload of 9.8 kg applies only if the position of the center of mass is 0 mm and a supplementary load optimized for the load case is mounted. The specific load case must be verified using KUKA.Load or KUKA Compose. For further consultation, please contact KUKA Support.

#### Mounting flange



Details provided about the properties and usability of the products are purely for information purposes and do not constitute a guarantee of these characteristics. The extent of goods delivered and services performed is determined by the subject matter of the specific contract. No liability accepted for errors or omissions. 0000-321-017 / V13.1 / 27.05.2022 / en

KUKA Deutschland GmbH Zugspitzstrasse 140, 86165 Augsburg, Germany. Tel.: +49 821 797-4000, www.kuka.com